Available online at <u>www.vurup.sk/pc</u> Petroleum & Coal 51 (2) 150-159, 2009

UTILIZING CHEMICAL ADDITIVES TO REDUCE THE SIDE EFFECTS CAUSED BY COMBUSTION OF FUEL OIL

M. Rahhal, A. Ghata, Y. Hourieh

Al-Baath University, Faculty of Chemical & Petroleum Engineering Homs, P.O. Box 77; Syria, <u>ghatasyr@scs-net.org</u>

Received November 27, 2008, accepted April 15, 2009

Abstract

Syrian fuel oil is most common of its contents of sulphur and vanadium, i.e 4.5% and 120 ppm respectively and during its combustion, sulphur will be converted to sulphur dioxide SO₂. in some of the boiler parts such as superheater , reheater and air heaters, some of the sulphur dioxide will be catalyzed by Vanadium to sulphur trioxide SO₃. In both cases this causes severe corrosion and deposits in addition to air pollution. To meet stringent emission standards stipulated by regulatory agencies, fuel oil is required to bring down its content of sulphur or it must be treated during its combustion, the present work aims to highlight the side effects caused by fuel oil combustion in addition to investigate the influence of special types of chemical additives in order to reduce these effects. solids contents (ash, soot, cenosphere) as well as gas emissions produced from Zara Thermal Power Station (ZTPS), which is operated using fuel oil or sometime nature gas, have been determined. The station consists of three units with maximum capacity of 660MW. The resullts show that the station produces about 15 ton SO_2/hr and about 4 ton solids/day in addition to corrosion problems at several parts of the boiler and chimney. By utilizating continuous combustion-unit and fuel oil as fuel to this unit, we could apply several chemical additives such as Cu, Mn, Mn+Cr and Mn+Cu+Cr at different concentrations of 100,175 and 250 ppm. There were worth noting results of using these additives in reducing gas emissions (SO_x, CO).

Key words: fuel oil; chemical additives; sulphur; vanadium; combustion.

1. Introduction

Fuel oil is a mixture of hydrocarbons containing a variety of organic compounds. sulphur is the third most abundant element after carbon and hydrogen in fuel oil, and it is an undesirable component because it forms Sulphur dioxide SO_2 during fuel oil combustion, a part of this dioxide will be converted to Sulphur trioxide SO_3 in the boiler superheater and reheater and in both cases this causes severe corrosion and deposits. To meet stringent emission standards stipulated by regulatory agencies, fuel oil is required to bring down the sulphur content or it must be treated during its combustion. The combustion of sulphur compounds are not only causing corrosion but also contributing considerably to acid rains and air pollution^[1-4].

Various heterocyclic sulphur compounds such as naphthothiophene (NTH), benzothiophene (BTH) and its derivatives and dibenzothiophene (DBT) and its derivatives can be detected in fuel oil^[5].

In addition to Sulphur , other impurities can be existed in fuel oil like nitrogen , oxygen, water, ash, salts and different metals (V, Ni , Fe)^[6,7]. Syrian fuel oil is suffering from both environmental and technical problems as a result of its high content of sulphur, vanadium (4.5% , 120 ppm respectively) .During combustion, the whole chain of events begins with the levels of sulphur content found in the fuel oil, the sulphur reacts with oxygen as :

$S + O_2 - - - > SO_2$

The oxidization of sulphur dioxide to sulphur trioxide is naturally exothermic and occurs at high temperature flame where ato mic oxygen is present.

^V₂⁰₅ SO₂ -----> SO₃

Post combustion, in areas where the temperature falls below $482^\circ C$, Sulphur trioxide will react with water vapor to produce sulphur acid vapors

 $SO_3 + H_2O - H_2SO_4$

The sulphur acid vapors are carried off in the gas stream to the stack , and by doing so they begin to cool down rapidly. When the flue gas temperature falls to 140-160°C it reaches the dew point, this is the point where sulphur acid vapor will condensate to moisture on the surface of solid metal components such as an economizer, air heaters and stack components^[8,9].

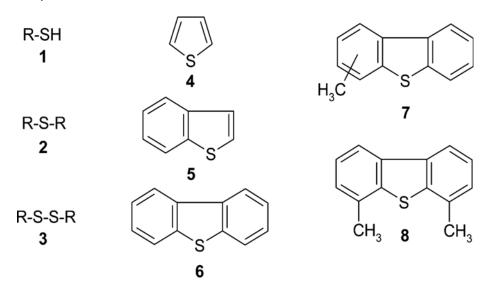


Fig. 1 Typical organosulphur compounds in fuel oil

1-thiols, 2-thioethers, 3-disulfides ,4-thiophene ,5-benzothiophene BT , 6-dibenzothiophene DBT, 7-methyldibenzothiophenes (MDBT), 8- 4,6-dibenzothiophene(4,6-DMDBT)

2. Applied methods to reduce the side effects caused by fuel oil

During the last three decades, big attention has been given to the desulphurization of oil and its derivatives like fuel oil since exhaust gases containing SO_x are a major cause of air pollution and acid rain. We can divide these methods to three categories:

1- The first interests to reduce sulphur before fuel oil combustion.

2- The second interests to reduce side effects after fuel oil combustion.

3- The third interests to reduce side effects during fuel oil combustion.

2.1 Applied methods to reduce sulphur before fuel oil combustion

- A. Hydrodesulphurization (HDS)^[10-14] is the most common technology used by refineries to remove sulphur from intermediate streams. This catalytic process is carried out by treating the fuel with hydrogen under severe operating conditions including the operating temperature between (200–450°C), and operating pressure of 30-100 bar. However, HDS has several disadvantages like energy intensive, costly to install and to operate, and does not work well on refractory organosulphur compounds like DBT.
- B. Extractive desulphurization^[15-18] is another alternative concept that is carried out at or around ambient temperature and pressure and without the need for hydrogen. However, this technology is not practical.
- C. Biodesulphurization (BDS)^[19-25] is often considered as a potential alternative to the conventional deep HDS processes used in refineries. In this process, bacteria remove organosulphur from petroleum fractions without degrading the carbon skeleton of the organosulphur compounds. During a BDS process, alkylated dibenzothiophenes (C_x -DBTs) are converted to non-sulphur compounds. BDS offers mild processing conditions and reduces the need for hydrogen. Both these features would lead to high energy savings in the refinery.

There are other methods to reduce sulphur in fuel oil such as treatment with acidic solutions , thioles oxidation and basic treatment $^{\rm [26-27]}$.

2.2 Applied methods to reduce side effects after fuel oil combustion^[28]:

- A- Exhausts gas purification.
- B- Exhausts gas dispersion.

2.3 Applied methods to reduce side effects during fuel oil combustion

A. Combustion water-in-oil emulsion^[29-30]: One of the successful technologies to optimize combustion is the production and the firing of stable water-in-oil emulsion. It allows a remarkable reduction of Solid-NO_x-SO₃ emissions by a complete combustion. A typical oil droplet has a diameter of 100-150 μ m as shown below (fig.2). With the emulsification unit, the droplet has a diameter of (4-6 μ m). without water-in-oil emulsion, the droplets are not completely burned and a certain percentage of the fuel remains in a form of unburned carbon. With water-in-oil emulsion, there is a secondary micro explosion of the water droplets which fragments the oil droplets in thousands of tiny oil particles. Thus the combustion is almost complete, without remaining unburned carbon.

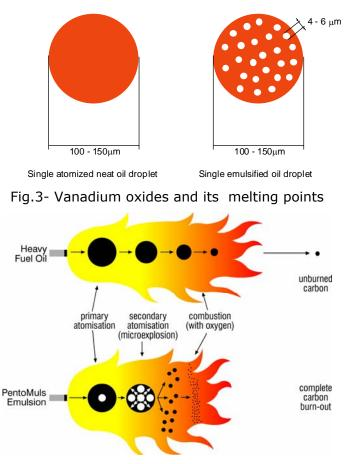


Fig.2: Combustion with and without water-in-oil emulsion

B- Fuel oil treatment by chemical additives [31-37]

Some of metals oxides are added to fuel oil as chemical additives to improve combustion and decrease corrosion. Syrian fuel oil has high levels of vanadium, sodium and sulphur so it has a high degree of slag components and that will lead to formation a corrosive slag (high temperature corrosion) in superheaters and reheaters .When excessive amounts of excess air are available for the formation V_2O_5 and when furnace temperature exceeding (1100°F) is achieved, the slag (rang of compositions of Na₂O*V₂O₅) forms liquids expands considerably (fig.3) and they stick to the surfaces of the boiler tubes were they can cause corrosion problems and also insulate the tubes and thus resulting in bad efficiency and less availability of the boiler. Chemical additives such

as MgO reacts with these compositions which make them have higher melting point (fig.4) so that they leave the combustion chamber as dry particles. In addition the additive reacts with sulphur trioxide and that decreases the formation of sulphur acid and consequently decreasing in air heaters and chimney (low temperature corrosion).

Fuel oil has long hydrocarbon molecules which requires a longer time to burn completely so fuel oil combustion will produce too much soot in the furnace. Chemical additives act as a catalyst and scientists say that additives lower the ignition point on soot with 200 - 400°C. Another result obtained by burning the soot instead of producing soot in a boiler is that the boiler walls get cleaner and heat transfer is more efficient, consequently the overall boiler efficiency increases. The oil companies say that 1 mm of soot on the boiler walls lowers the boiler efficiency with over 2 percent. We can abbreviate advantages of chemical additives in these points:

- To eliminate high & low temperature corrosion, deposits and fouling.
- To reduce solid & SO₃ emissions and acid smut fall-out.
- To increase boiler efficiency.
- To reduce soot-blowing, cleaning and thereby increasing the availability of boiler for production.

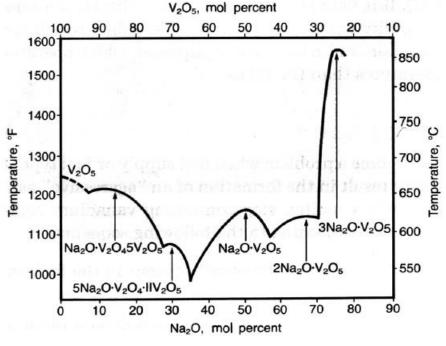


Fig.3- Vanadium oxides and its melting points

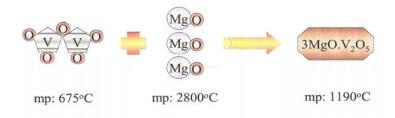


Fig.4- Reaction between magnesium oxide and vanadium oxide

3. Materials and instruments

3.1 Chemicals

Fuel oil was obtained from Homs refinery. All other chemicals were of analytical grade or better.

3.2 Instruments

Petrotest CIA2 (for flashing point). Germany, Bomb Calorimeter, PARR 1356, USA, Universal Saybolt viscometer, Rex. C410 . USA, Dry Test Gas Meter. DC-2 .Shina Gawa

Cor. Japan., Horiba- portable gas analyzer PG-250, Japan, Dustac Sampler Okano works, Ltd. .ESA-701 . Japan, Gas analyse Computer-95\CD .Japan, Continuous combustionunit, P.A.Hilton Ltd. Engineers. Hants.England.

4. Results and Discussion

We can divide our work in this study to tow parts. The first part is to determine solid and gas emissions from Zara thermal power station (ZTPS), while the second one is to study the effect of some chemical additives on fuel oil combustion by utilizing continuous combustion-unit.

4.1 Determination of chemical and physical properties of fuel oil

Physical and chemical properties of fuel oil which is used in (ZTPS) are listed in Table 1 :

Table 1. fuel oil specification	cation
---------------------------------	--------

Analysis	Unit	Result	Method
Specific density @15°C	g/cm ³	0.98	ASTM D-1298
Flashing point (open cup)	°C	175	ASTM D-92
Viscosity @ (50°C)	cst	240	ASTM D-445
Sulphur (S)	%	4.5	ASTM D-1552
Vanadium (V)	ppm	120	UOP-391
Nitrogen (N)	%	0.4	UOP-348
Ash	%	0.1	ASTM D-482
Water & Sediment	%	0.5	ASTM D-95

4.2 Determination of the exhausts gas from (ZTPS)

By utilizing gas analyzer (Horiba), we measured the concentration of exhaust gases for unit -2, when it is operated by fuel oil as fuel then when it is operated by nature gas as fuel, and in the same operation conditions at loading 220 MW .(see table 2).

Table 2. Exhaust Gases concentration in (ZTPS)

Pollutant	Concetration (when utilization gas as fuel)	Concetration(when utilization fuel oil as fuel)
S0 ₂	-	1 800 ppm
CO_2	11 %	10.3 %
CO	-	28 ppm
NO ₂	125 ppm	225 ppm

Note: The values in table (2) are the average ones and at normal operational conditions, the divergence of these values will not exceed 10% .

4.3 Determination of the solids emissions produced from ZTPS

By using Dastac device , we determined stack gas flow, its velocity, its content of dust(ash, cenosphere, soot) and predominant conditions inside stack. Moisture ratio : X_w = 15.8%, concentration of dust at normal conditions: M_{dust} = 0.073 g/m³N. From the Dustac report (fig.3): Q_N = 835849Nm³/h. Then, quantity of solids emissions from every unit for every day is: $Q_{dust} = M_{dust} \times Q_{Nt} \times 24 = 0.073 \times 835849 \times 24 = 1464$ Kg/day.

4.4 Exhaust gases quantity produced from fuel oil combustion

By conversion the volume concentration in table (2) to wt. concentration, table (3) can be reported:

Table 3. Exhaust Gases concent	ation in (ZTPS)from fue	el oil combustion (mg/m^3N)
--------------------------------	-------------------------	---------------------	-------------

Pollutant	Concentration, mg/Nm ³
SO ₂	5 143
	202 321
СО	35
NO ₂	462

Gases flow at normal conditions (fig. 3) is: $Q_N = 973049 \text{ Nm}^3/\text{hr}$. Then, from table (4) and gases flow, we obtained exhaust gases quantity: $m_{SO2} = 5143 \times 973049 = 5004 \text{ kg/hr}$, $m_S = 0.5 \text{xm}_{SO2} = 2502 \text{ kg/hr}$ (eq. 1), $m_{CO2} = 197 \text{ ton/hr}$, $m_{CO} = 34 \text{ kg/hr}$, $m_{NO2} = 450 \text{ kg/hr}$.

Q'N		5849 3049	m3N/h m3N/h	$Q_{N}^{'}$:dry exhaut gas flue at normal conditions Q_{N} : wet exhaut gas flue at normal conditions
QN	. 71	0.812		
r No	1	86.38	~ %	r : gas density at practical conditions
N2		3.33	%	r ₀ : gas density at practical conditions
02		10.29	2	g ₁ : gas flow average in Dastac
C02		28		q_m : set point of gases flow
CO			PPM	
rØ		1.255k	st/mSN	V : gas vilosity inside cheminy
91	:	10.1	L/min	$\theta_{\rm m}$: gas temperature inside Dastac
900	:	10.2	L/min	
V	:	19.9	· . m/s	θ_s : gas temperature inside cheminy
θm	:	42	· · • C	V _s : draft gas volum of cheminy in work conditions
θs	:	126	°C	V_{N} : draft gas volum of cheminy in normal
ĥ	1	22.6	mmH20	
Ps	:	-17	mmH20	conditions
Pa		720	mmHa	V _m : draft gas volum of cheminy in Dastac
				conditions
Vs	S. 197	0.2954		conditions
U'N	:	0.1642	2 m3N	
Um		200.154	L	

Fig.(5):photo copy at dustac report about epidemic conditions in chimney

4.5 Sulphur balance in the furnace

Sulphur concentration in fuel oil is 4.5%, and fuel oil flow is 56 ton/hr then sulphur input to furnace is S_{in} : S_{in} = 2520 Kg/hr. From equation (1), we found that the sulphur output from furnace was S_{out} : S_{out} = 2502 Kg/hr. Then , sulphur remain in furnace S_{rem} : S_{rem} = S_{in} - S_{out} = 18 Kg/hr.

Some of this remaining sulpfur converts to sulphuric acid which caused series corrosion problem in furance components . (see figure 6)



Figure 6.Chimney wall corrosion of unit -2 at (ZTPS) (15-7-2008)



Figure 7. Continuous combustion-unit

5. Continuous combustion-unit

This unit looks like small boiler (fig.7), it is used to study several liquid fuel combustion and to study the effect of chemical additives on the combustion. Butane gas is always companion with liquid fuel during operating this unit.

Note : because of this unit is not equipped with heater , it is difficult to use absolute fuel oil as fuel in this unit (fuel oil needs to be heated to 110 °C before combustion).for that reason, we prepared fuel consisting of (60% fuel oil and 40% diesel oil) as a fuel to this unit, and this mixed fuel is used at all of the following experiences. Because of the target of this study is to compare between chemical additives and not to determine the absolute values of exhaust gas, it is possible to generalize our results at absolute fuel oil.

5.1 Comparison between liquid fuel combustion and gas fuel combustion

Exhaust gases are determined by utilizing (gas analyse Computer- $95\CD$). Work conditions and results are shown in table (4).

	Liquid fuel	Gas fuel
Gas fuel flow, kg/hr	0.5	4
Liquid fuel flow, kg/hr	6	0
Exhaust gas temperature , °C	460	440
Cooling water temperature, °C	48	45
H ₂ S ppm	1	0
CO ppm	2 004	3
SO ₂ ppm	11	0
NO _X ppm	0	0

Table 4. comparison between liquid fuel combustion and gas fuel combustion

6. Study the effect of chemical additives on fuel oil combustion

We used in this study different metal oxides witch are diluted in naphtha at concentration of 10% v/v, then before combustion the additives were mixed with fuel oil at different concentration (100,175,250) ppm. Chemical additives, which are used , are:

- 1- Copper oxide (10% v/v in naphtha).
- 2- Manganese oxide (10% v/v in naphtha).

3- Manganese and Chrome oxides (10% v/v in naphtha).

4- Copper and Manganese and Chrome oxides (10% v/v in naphtha).

Tables (5,6,7) show results which are represents in figures (8,9).

Table 5 . Fuel oil combustion with (100 ppm) of different additives

Chemical	Concetration ppm		Exhaust gas	Cooling water	
additives	NO _X	SO ₂	CO	temperature	temperature
Without	0	11	2004	460°C	48°C
Cu	0	5	2190	450°C	50°C
Mn	0	6	1480	450°C	53°C
Mn+Cr	0	6	1083	460°C	51°C
Cu+Mn+Cr	0	0	300	450°C	50°C

Table 6 . Fuel oil combustion with (175 ppm) of different additives

Chemical	Concetration ppm			Exhaust gas	Cooling water
additives	NO _X	SO ₂	CO	temperature	temperature
without	0	11	2004	460 °C	48 °C
Cu	0	3	1080	460 °C	51 °C
Mn	0	5	1520	450 °C	51 °C
Mn+Cr	0	6	981	460 °C	50 °C
Cu+Mn+Cr	0	0	165	460 °C	51 °C

Table 7 . Fuel oil combustion with (250 ppm) of different additives

Chemical additives	Concetration ppm		Exhaust gas	Cooling water	
auditives	NO _X	SO ₂	CO	temperature	temperature
Without	0	11	2004	460°C	48°C
Cu	0	0	284	460°C	50°C
Mn	0	6	1601	450°C	47°C
Mn+Cr	0	5	968	470°C	50°C
Cu+Mn+Cr	0	0	74	460°C	53°C

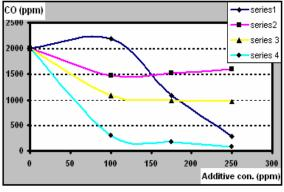


Fig 8. Chemical additives effect on emission of gas CO Series 1. Cu, Series 2. Mn, Series 3. Mn+Cr Series 4. Cu+ Mn+Cr

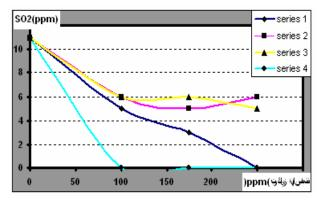


Fig 9. Chemical additives effect on emission of gas CO Series 1. Cu, Series Series 2. Mn, 3. Mn+Cr Series 4. Cu+ Mn+Cr

7. Conclusion

- 1. Syrian fuel oil has a high content of Sulphur and Vanadium (4.5%, 120 ppm respectively), and that cause serious corrosion and pollution problem during its combustion.Our study, which is applied at Zara thermal power station ZTPS (operated by fuel oil with capacity 660 MW), show that the station produces about 15 ton SO₂/hr and about 4 ton solids/day.
- 3. By utilizing continuous combustion-unit and fuel oil as fuel to this unit , we applied several chemical additives (Cu , Mn , Mn+Cr , Cu+Mn+Cr) at different concentrations (100,175,250) ppm, there were clear effects of this additives in reducing gas emissions (CO , SO₂).
- 4. Figures (8, 9) show that elimination ratio of (CO, SO_2) did not effect seriously by increasing concentration of (Mn , Mn+Cr).
- 5. By adding (Mn) elimination ratio of (CO, SO_2) reaches to (20%, 45% respectively) at 250 ppm.
- 6. By adding (Mn+Cr) elimination ratio of (CO, SO₂) reaches to (52%, 55% respectively) at 250 ppm.
- 7. Figures (8,9) show that elimination ratio of (CO, SO_2) increases by increasing concentration of (Cu). It reaches to (86%, 100% respectively) at 250 ppm.
- Additive (Cu+Mn+Cr) affect very well at emissions of (CO, SO₂). It eliminates absolutely (SO₂) at all added concentrations. And elimination ratio of (CO) reaches to (96%) at 250 ppm.
- 9. It is of crucial important to find absolute methods to eliminate sulphur from fuel oil before its combustion specially in developing biodesulphurization to become practical method.

References

- [1] Song,C. , Xiaoliang Ma: Ultra-deep desulfurization of liquid hydrocarbon fuels chemistry and process, Int. J. Green Eng. 1 (2) (2004) 167–191.
- [2] Ma XL, Velu S, Kim JH, Song CS: Deep desulfurization of gasoline by selective adsorption over solid adsorbents and impact of analytical methods on ppm-level sulfur quantification for fuel cell applications. Appl Catal B (2005);56:137–47.
- [3] Borgne, S. L., Quintero ,R. : Biotechnological processes for the refining of petroleum. Fuel Process. Technol.(2003) 81:155–169.
- [4] Filippis, P.D., Scarsella, M. : Oxidative desulfurization: oxidation reactivity of sulfur compounds in different organic matrixes, Energy Fuels 17 (2003) 1452– 1455.
- [5] Nie, Y., Ch,X. Li, Wang, Z.H.: Extractive desulfurization of fuel oil using alkylimidazole and its mixture with dialkylphosphate ionic liquids, Ind. Eng. Chem. Res. 46 (15) (2007) 5108–5112.
- [6] Chica, A., Gatti, G., Moden, B., Marchese, L., Iglesia, E. : Selective catalytic oxidation of organosulfur compounds with tert-butyl hydroperoxide, Chem. Eur. J. 12 (2006) 1960–1967
- [7] Hosseini, A., Yaghmaei, S., Mousavi, M.: Biodesulfurization of Dibenzothiophene

by a Newly Isolated Thermophilic Bacteria Strain. Iran J. Chem. Chem. Eng. (2006), 25, 65.

- [8] George, G. N., Gorbaty, M. L., Keleman, S. R., and Sansone, M.: Direct determination and quantification of sulfur forms in coals from the Argonne Premium Sample program. Energy Fuels (1991) 5:93-97.
- [9] Jinhui, F., Yiyong, Z., Cuiqing, M., Xiaofeng, C., Quan, Z., Mingyou, T., Bo, Y., Ping, X: The Surfactant Tween 80 Enhances Biodesulfurization. Appl. EnViron. Microbiol. (2006), 72, 7390.
- [10] Amezcua, JC., Lizama, L., Salcedo, C., Puente, I., Dominguez, JM., Klimova, T.: NiMo catalysts supported on titania-modified SBA-16 for 4,6dimethyldibenzothiophene hydrodesulfurization.Catal Today(2005);107–108:578.
- [11] Zepeda, TA., Pawelec, B., Fierro, JLG., Halachev, T. :Effect of Ti on the catalytic properties of CoMo/Ti(x)–HMS catalysts in the reaction of hydrodesulfurization of 4-ethyl-6-methyl dibenzothiophene. J Catal (2006);242:254–69.
- [12] Wang, D., Qian, E.W., Amano, H., Okata, K., Ishihara, A., Kabe, T. : Oxidative desulfurization of fuel oil Part I. Oxidation of dibenzothiophenes using tertbutyl hydroperoxide, Appl. Catal. A 253 (2003) 91–99.
- [13] Ali, M.F., Al-Malki, A., El-Ali, B., Martinie, G., Siddiqui, M.N. : Deep Desulphurization of gasoline and diesel fuels using non-hydrogen consuming techniques, Fuel 85 (2006) 1354–1363.
- [14] Ma XL, Sun L, Song CS: A new approach to deep desulfurization of gasoline, diesel fuel and jet fuel by selective adsorption for ultra-clean fuels and for fuel cell applications. Catal Today (2002);77:107–16.
- [15] Nie, Y., Ch.X. Li, Wang, Z.H. :Extractive desulfurization of fuel oil using alkylimidazole and its mixture with dialkylphosphate ionic liquids, Ind. Eng. Chem. Res. 46 (15) (2007) 5108–5112.
- [16] P.S. Tam, J.R. Kittrell, J.W. Eldridge, desulfurization of fuel oil by oxidation and extraction. 1. Enhancement of extraction oil yield, Ind. Eng. Chem. Res. 29 (1990) 321–324.
- [17] Schoonover RE.: Method for extraction of organosulfur compounds from hydrocarbons using ionic liquids. USA Patent 20030085156;(2003).
- [18] Otsuki, S., Nonaka, T., Takashima, N., Qian, W., Ishihara, A., Imai, T,et al: Oxidative desulfurization of light gas oil and vacuum gas oil by oxidation and solvent extraction. Energy Fuel (2000);14:1232–9.
- [19] Jonathan D. Van Hamme, Phillip M. Fedorak, Julia M. Foght, Murray R. Gray, and Heather D. Dettman :Use of a Novel Fluorinated OrganoSulphur Compound To Isolate Bacteria Capable of Carbon-Sulphur Bond Cleavage.Appl. Envir. Microbiol. (2004).
- [20] Fuli Li, Ping Xu, Jinhui Feng, Ling Meng, Yuan Zheng, Lailong Luo, and Cuiqing Ma: Microbial Desulphurization of Gasoline in a *Mycobacterium goodii* X7B Immobilized-Cell System .Appl. Envir. Miccrobiol, (2005).
- [21] Grossman, M. J., Lee, M. K., Prince, R. C., Minak-Bernero, V., George, G. N. and I. J. Pickering: Deep Desulphurization of extensively hydrodeSulphurized middle distillate oil by *Rhodococcus* sp. strain ECRD-1. Appl. Environ. Microbiol. (2001).
- [22] Kohtaro Kirimura, Toshiki Furuya, Rika Sato, Yoshitaka Ishii, Kuniki Kino, and Shoji Usami :Biodesulphurization of Naphthothiophene and Benzothiophene through Selective Cleavage of Carbon-Sulphur Bonds by *Rhodococcus* sp. Strain WU-K2R .Appl. Envir. Microbiol, (2002).
- [23] Abed, R. M. M., ster, J. Ko. :The direct role of aerobic heterotrophic bacteria associated with cyanobacteria in the degradation of oil compounds.Int. Biodeterior. Biodegradation(2005). 55:29–37.
- [24] Bouchez-Nai[®]tali, M., Abbad-Andaloussi, S., Warzywoda, M. and Monot, F.: Relation, between bacterial strain resistance to solvents and biodesulphurization activity in organic medium. Appl. Microbiol. Biotechnol. (2004).65:440–445.
- [25] Gunam, I., Yaku, Y., Hirano, M., Yamamura, K., Tomita, F., Sone, T., Asano, K.: Biodesulfurization of Alkylated Forms of Dibenzothiophene and Benzothiophene by Sphingomonas subarctica T7b. J. Biosci. Bioeng. (2006), 101, 322.

- [26] Aitani, A., Ali, M., Al-Ali, H. : A review of non-conventional methods for the desulfurization of residual fuel oils, Pet. Sci. Technol. 18 (5 & 6) (2000) 537–554.
- [27] Hu"seyin K, Zebra Y: Desulfurization of fuel by leaching using H_2O_2 and H_2SO_4 . Pet Sci. Technol. (2005).23:285–98.
- [28] Mahmoud A: Industrial safety and environment protection , Al-Baath University (1996).
- [29] Magnetic treatment & burning of fuel oil as water and fuel oil emulsions <u>www.magneticeast.com/energy/fuel.html</u>, (2005).
- [30] Lanari , A.: Combustion water-in-oil emulsion <u>www.fueltechnv.com</u> ,(2008).
- [31] Federal Register: Regulation of fuels and fuel additives. Fed. Regist.(2001) 66:5135-5193.
- [32] Fuel oil additive dosing system and special addivive <u>www.ftek.com</u>, (2007).
- [33] Campos-Martin, J.M., Capel-Sanchez, M.C., Fierro, J.L.G. : Highly efficient deep desulfurization of fuels by chemical oxidation, Green Chem. 6 (2004) 557–562.
- [34] Macaud, M., Milenkovic, A., Schulz, E., Lemaire, M., Vrinat, M. :Hydrodesulfurization of alkyl-dibenzothiophenes: evidence of highly unreactive aromatic sulfur compounds. J Catal (2000) .193:255–63.
- [35] Hiroshi Usui : Compare with organic and super colloidal additive <u>www.taihokohzai.co.jp</u> , (2008).
- [36] William T. Reid : External corrosion and deposits : Boiler and gas turbines , American Elsevier , New York,(1971) , p.137.
- [37] David, N., French, David, N.: Metallurgical Failures in Fossil Fired Boilers, by, John Wiley and Sons New York, (1983).